Signet 8450 Pressure Transmitters





Check out the 9900 Transmitter for your single channel needs

Member of the ProcessPro® Family of Transmitters





Panel Mount

Pipe, Wall, Tank and Integral Mount

The Signet 8450 Pressure Transmitter is a unique instrument that offers local or remote display with current and relay outputs. This model offers exceptional repeatability and accuracy over a wide operating pressure range. The instrument is available in field and panel mount configurations, dual channel input and is equipped with two 4 to 20 mA outputs, fully scaleable and reversible for each input channel. Dual open collector outputs.

The unit also has the ability to accept other sensors with 4 to 20 mA output, via the Signet 8058 Signal Converter. The chemical resistant NEMA 4X/IP65 front face is found in both the highly visible field mount or black panel mount instrument, both featuring a self healing window, a standard $^{1}\!\!\!\!/$ DIN cutout and large push buttons for easy navigation. Programming capabilities are available for single point calibration, setting of outputs, and output simulation function for complete system testing. The dual input version allows difference calculation (ΔP) and offers significant cost savings with independent dual outputs.

Features

- Digital (S³L) input for stable and reliable reading
- Dual sensor input
- · Pressure can be displayed in psi, bar or kPa
- Field scaleable dual 4 to 20 mA output
- Dual open collector output
- NEMA 4X/IP65
- Chemical resistant enclosure and self-healing window









Applications

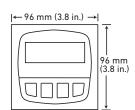
- Pump, Filter or Pipe Protection
- Pressure Regulation/Monitoring
- Over or Under Pressure Alarm
- Pump Servicing
- HVAC
- Chemical Processing
- Scrubber Systems
- Water Management
- Irrigation Systems
- Wastewater

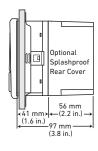
Specifications

General			
Compatibility	Signet 2450 Pressure Sensor versions with digital output or other sensors with 4 to 20 mA output (via Model 8058)		
Accuracy (based on 2450)	±1% of full scale		
Display	Alphanumeric 2 x 16 dot matrix LCD		
Update Rate	1 second		
Contrast	User selected, 5 levels		
Materials			
Enclosure	PBT		
Keypad	Sealed 4-key silicone rubber		
Panel and Case Gasket	Neoprene		
Window	Polyurethane coated polycarbonate		
Electrical			
Power	12 to 24 VDC ±10% regulated		
	60 mA max.		
Current Output	Dual 4 to 20 mA, isolated, passive, fully adjustable and reversible		
Max. Loop Impedance	50 Ω max. @ 12 V		
	$325~\Omega$ max. @ $18~V$		
	600 Ω max. @ 24 V		
Update Rate	100 ms		
Accuracy	±0.03 mA		
Open-Collector Output	High, Low, Off		
	Optically isolated, 50 mA max, sink	, 30 VDC max. with pull-up resistor.	
Hysteresis	User adjustable		
Environmental			
Operating Temperature	-10 °C to 70 °C 1	4 °F to 158 °F	
Storage Temperature	-15 °C to 80 °C 5	°F to 176 °F	
Relative Humidity	0 to 95%, non-condensing		
Enclosure	NEMA 4X/IP65 (front face only on panel mount); field mount is 100% NEMA 4X/IP65		
Shipping Weight			
	0.325 kg 0	.8 lb	
Standards and Approvals			
	CE, FCC, UL, CUL		
	RoHS compliant, China RoHS		
	Manufactured under ISO 9001 for Quality and ISO 14001 for Environmental Management and OHSAS 18001 for Occupational Health and Safety		

Dimensions

3-8450-XP Panel Mount



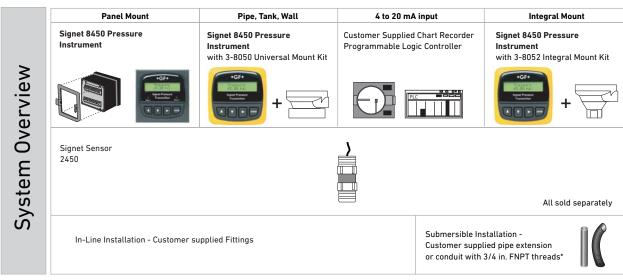


Universal Mount

82 mm
(3.23 in.)

42 mm
(1.7 in.)
(2.5 in.)
(106 mm (4.2 in.)

Field Version with

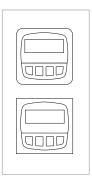


*Refer to the Signet Submersion Kit brochure (3-0000.707) located on our website for installation suggestions and options. 8058 signal converter and 8059 external relay module also compatible

Ordering Notes

- 1. It is advised to protect the capillary tube located on the back of the sensor with the 3-8052-1.
- 2. Field mount instruments can be mounted with a sensor in an integral configuration by choosing the following:
 - Order integral adapter kit PN 3-8052 (sold separately) to connect the transmitter directly onto the sensor.
- 3. An optional splashproof rear cover can be ordered separately if needed.
- 4. Use the universal mounting kit with the field mount transmitter to mount to a pipe, tank or wall.
- 5. To mount the panel version on a wall, use the heavy duty wall mount bracket.
- 6. Panel cutout should be 92 mm X 92 mm (3.62 in X 3.62 in.).

Ordering Information



Mfr. Part No.	Code	Input	Output	Power	
Pressure Transmitter					
Field mount for pipe, wall, tank, or integral mounting					
3-8450-3	159 000 045	Two	Two 4 to 20 mA outputs and two open collectors	4 wire	
Panel mount with mounting bracket and panel gasket					
3-8450-3P	159 000 046	Two	Two 4 to 20 mA outputs and two open collectors	4 wire	

Accessories and Replacement Parts

Mfr. Part No.	Code	Description		
Mounting				
3-8050	159 000 184	Universal mounting kit		
3-8052	159 000 188	¾ in. Integral mounting kit		
3-8052-1	159 000 755	3⁄4 in. NPT mount junction box with liquid tight connector and cap with terminal block		
3-8050.395	159 000 186	Splashproof rear cover (panel mount only)		
3-0000.596	159 000 641	Heavy duty wall mount bracket (panel mount only)		
3-5000.399	198 840 224	Panel adapter, 5 x 5 in. to 1/4 DIN		
3-5000.598	198 840 225	Surface mount bracket (panel mount only)		
3-9900.396	159 001 701	Angle adjustment adapter kit		
Liquid Tight Connectors				
3-9000.392	159 000 368	Liquid tight connector kit for rear cover (3 connectors)		
3-9000.392-1	159 000 839	Liquid tight connector kit, NPT (1 connector)		
3-9000.392-2	159 000 841	Liquid tight connector kit, PG 13.5 (1 connector)		
Other				
3-8058-1S	special order	4 to 20 mA to digital signal converter, single input, loop powered		
3-8058-2S	special order	4 to 20 mA to digital signal converter, dual input, loop powered		